

Welcome Bienvenida 欢迎 Добро пожаловать ласкаво просимо chào mừng 歡迎 soo dhawow 어서 오십시오



Active Transportation Community Working Group

Closed Captions in English and Spanish

English closed captions are available within Zoom and YouTube.

Users can follow this link to view both English and Spanish captions in a separate browser window:

ibr.news/captions

Subtítulos disponible en Inglés y Español

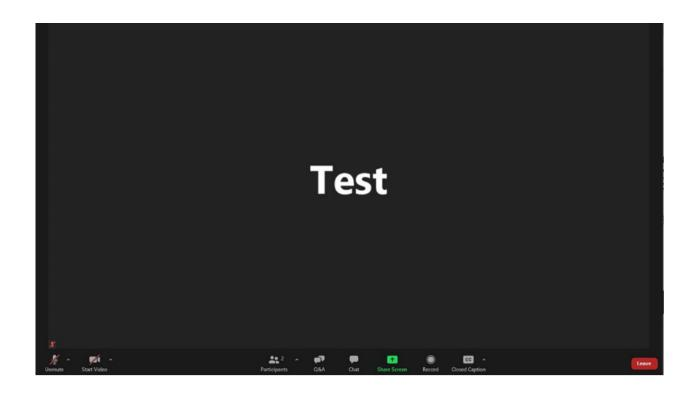
Los subtítulos en Inglés están disponibles en Zoom y YouTube.

Usuarios pueden seguir este enlace para ver los subtítulos en Inglés y Español en una ventana separada del navegador:

ibr.news/captions



How to access closed captions



- 1. At the bottom middle of your screen you should see a menu of options. If you can't see the menu, hover your mouse over the bottom middle of the screen.
- 2. Then click on the "CC" icon and a separate window with captions will appear.





Zoom Participation

- ASL interpretation is available
- Please join audio by either phone or computer, not both. We encourage participants to turn on your video
- If you have joined by phone, dial *9 to raise your hand; After invited to speak, dial *6 to unmute yourself
- Please keep your audio on mute when not speaking
- ► If you experience technical difficulties, please use the Zoom chat feature or call, **360-329-6744**



Welcome Remarks

Greg Johnson, Program Administrator



Agenda

- Introductions/icebreaker, meeting agreements and goals, review
 Community Working Group framework and roles
- Overview of IBR active transportation framework and context
- Interactive Session (paper and pen needed)
- Breakout Rooms: Review of active transportation analysis maps
- Report out from groups, review next meeting

Next Meeting

- 10/28/21, 4:30-7:00 p.m.
- Topic: Comparison of Active Transportation Concepts and Key Issues



Meeting Agreements

- Put relationships first
- Keep focused on our common goal
- Notice power dynamics in the room
- Create a space for multiple truths & norms
- Be kind and brave
- Practice examining racially biased systems and processes
- Look for learning



Community Working Group Member Introductions

- Name, affiliation
- What is the one word that best describes your hope for the IBR program?

Your IBR Team

- Group Facilitator
- ► IBR Technical Leads



Community Working Group Framework

- Community Working Groups: Active Transportation, Downtown Vancouver, Hayden Island/Marine Drive, Multimodal Commuter
- Participants include at-large community members and organizational stakeholders that can provide insight on specific topics
- CAG members participate on Community Working Groups, providing a direct linkage to relay perspective and considerations in specific interest areas
- Each group will meet twice in 2021. Do not anticipate additional meetings but may reconvene on as-needed basis



Role of Community Working Groups

Provide feedback on specific transportation issues for the program's consideration.

- Active Transportation: Provide feedback on the design of walking/biking/rolling facilities across the Interstate Bridge and its connections.
- Your feedback informs program staff and will be shared as a community input to IBR decision makers.
- Recommendation and Decision-Making Framework: <u>interstatebridge.org/advisory-groups</u>



Program Timeline

Now through November 2021

- Update information and analyze what has changed since the previous planning effort
- Develop preliminary design concepts
- Embed equity and climate considerations within the design options
- Finalize screening criteria to evaluate design concepts
- Engage in a two-way dialogue with the community sharing preliminary design concepts

► Early 2022

 Collaborate with partners and stakeholders to develop and reach consensus on the IBR multimodal design solution



Active Transportation Framework, Network Connections, and Focus Areas

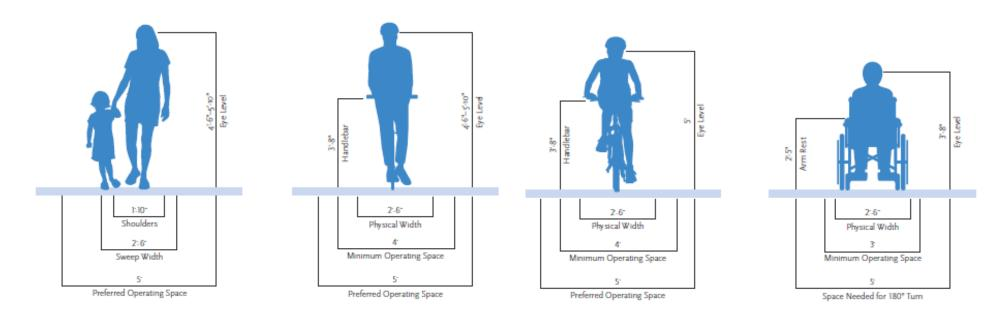
Katie Mangle & Derek Abe, IBR Active Transportation Leads



Background

Active Transportation = biking, walking, and rolling

All ages and abilities





Background

Premise: Getting to and through the study area by walking, biking, and rolling should be intuitive, and not stressful. The facilities should be great and accessible to all.

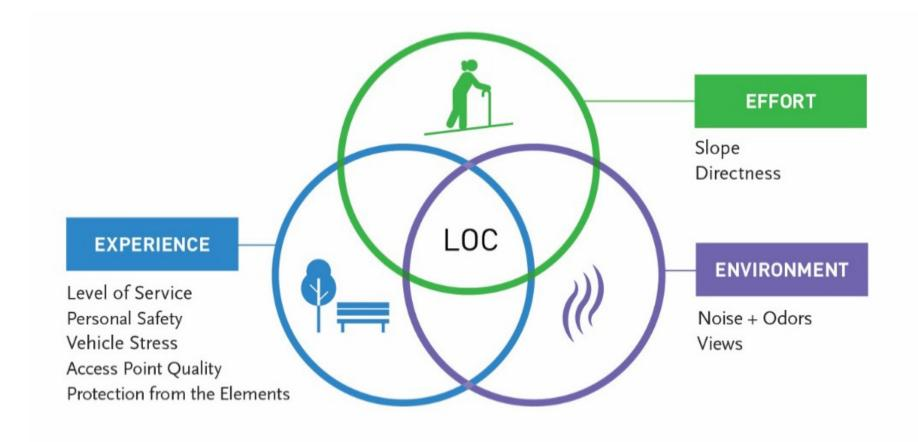


Framework

- Focus on user experience and access
- ► Identify the *desire lines and key connections*
 - Regional
 - Local
- Compare options in key active transportation nodes (focus areas)



User Experience: Level of Comfort (LOC)





Access







Interactive Exercise

Designing for people walking, biking, and rolling Get out your:



and











































































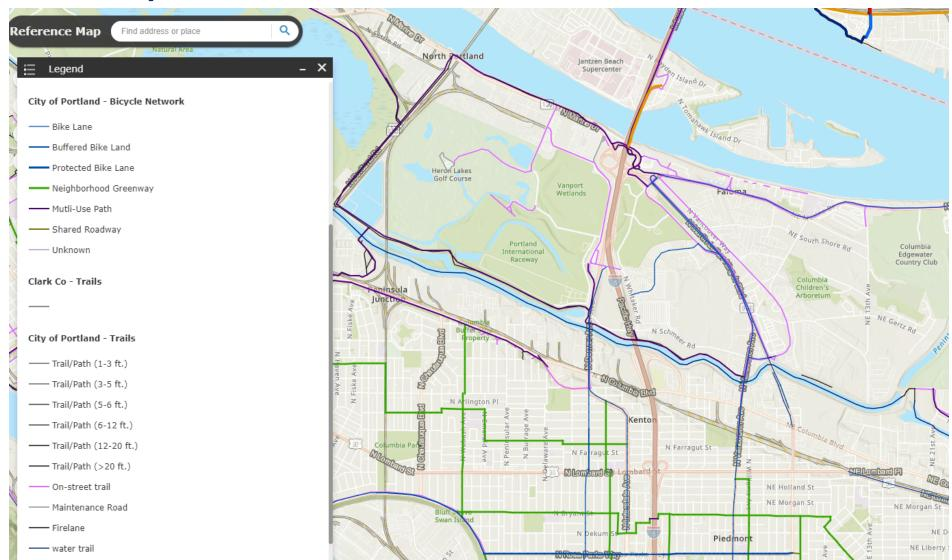






Existing Network Maps

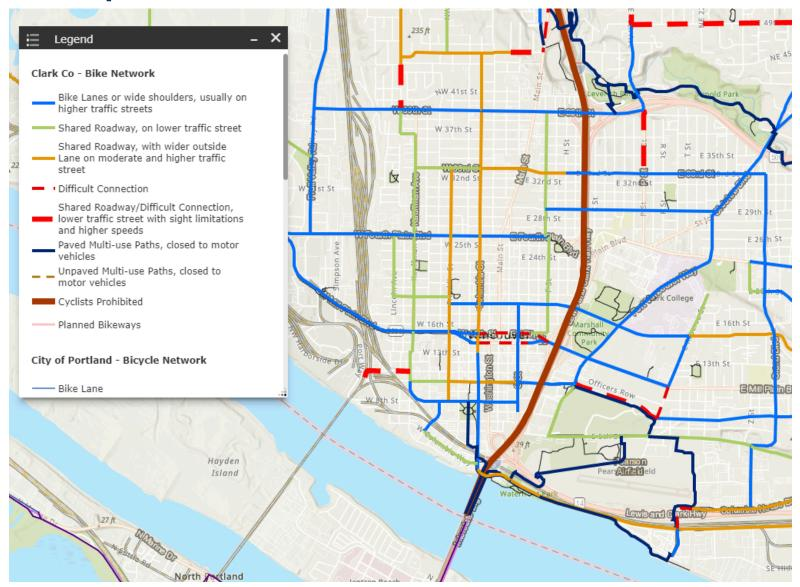
Portland Bike Map



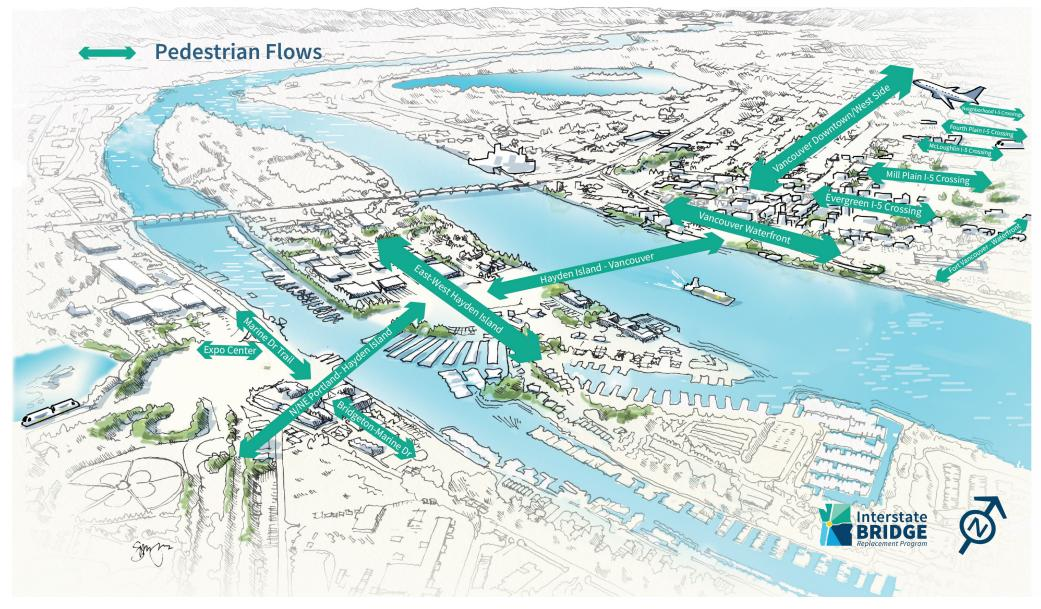


Existing Network Maps

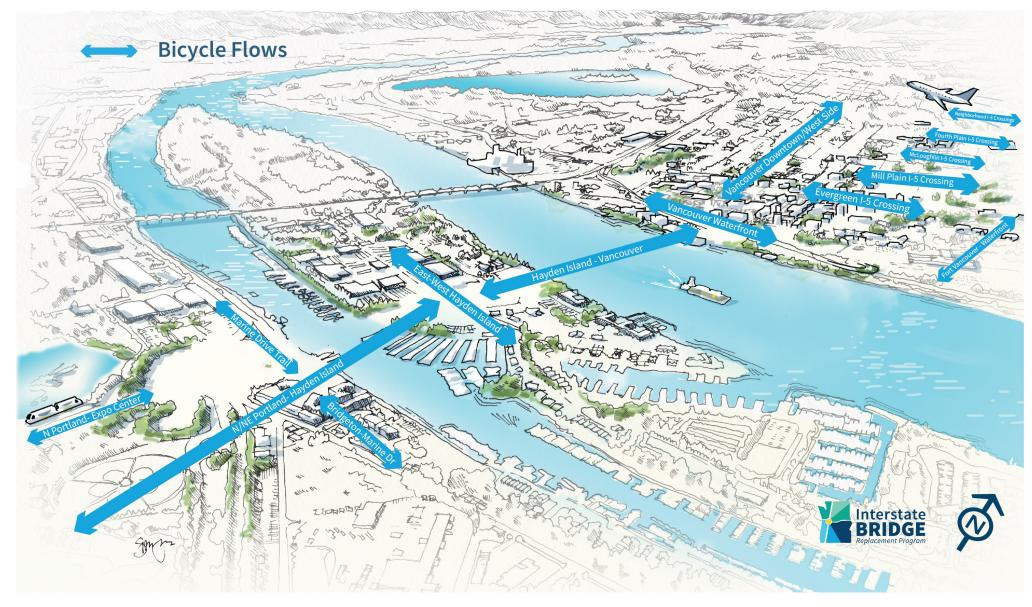
Vancouver Bike Map













Breakout Rooms



Participants are currently in a breakout session.



Report Out



Additional Engagement Opportunities

- Community Advisory Group Meeting, October 7
- Equity Advisory Group Meeting, October 18
- Executive Steering Group Meeting, October 21
- Follow us on social media
- Sign-up for our newsletter, <u>interstatebridge.org/news</u>
- ► Email <u>info@interstatebridge.org</u>
- Today's meeting recording and materials: interstatebridge.org/calendar
- Program information library: <u>interstatebridge.org/library</u>



Next Active Transportation Community Working Group Meeting

October 28, 4:30-7:00 p.m.

 Topic: Comparison of Active Transportation Concepts and Key Issues







Thank you!

info@interstatebridge.org
https://www.interstatebridge.org